



### My DataSIM





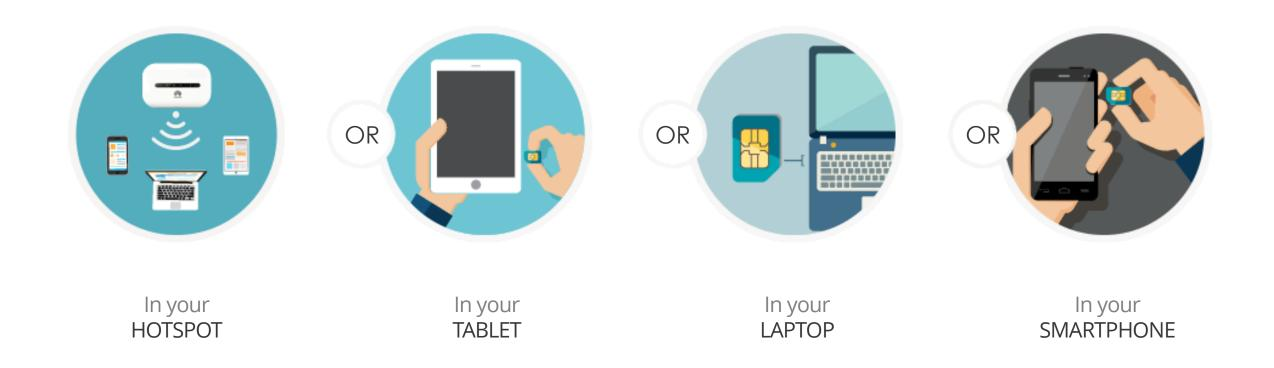






















#### This is your first connect?

Do not hesitate to refer to the following video tutorial:

www.transatel-datasim.com/video-tutorials













Transatel DataSIM	°	
Welcome to My DataSIM, your a	account management platform. Create your	account in just one click.
	Welcome!	
	Q Username	
	🖂 Email	
	Password	
	Confirm password	
	CREATE ACCOUNT	
The information deli Please provide		y companies. cations.

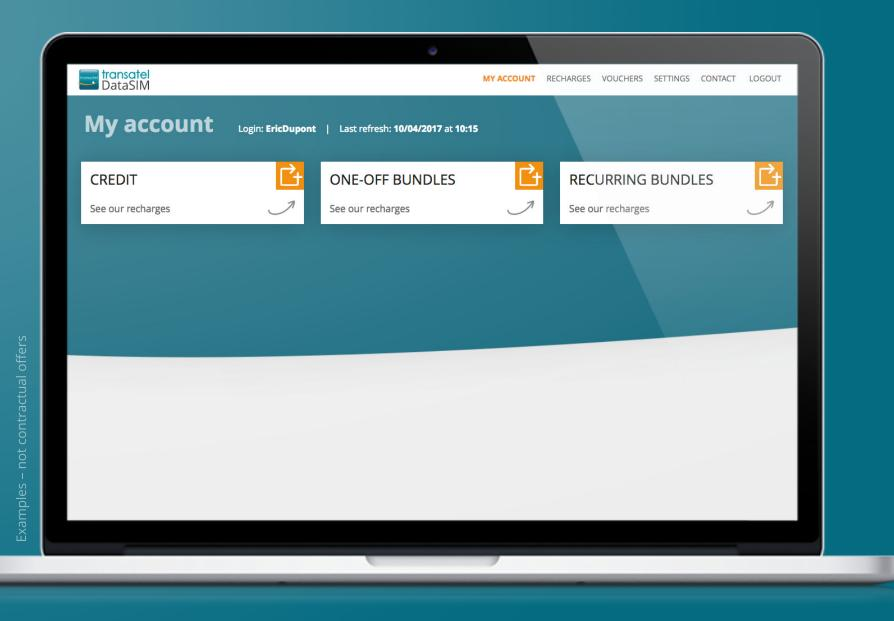
Your details will allow you to connect to your account from any device, anywhere.

Next time, you will be automatically signed in when using your Transatel Data SIM card.

note: If you see only two information
 fields, you are not connected using your 3G/LTE Transatel DataSIM
 network. Please try again.

## Welcome to your new dashboard!

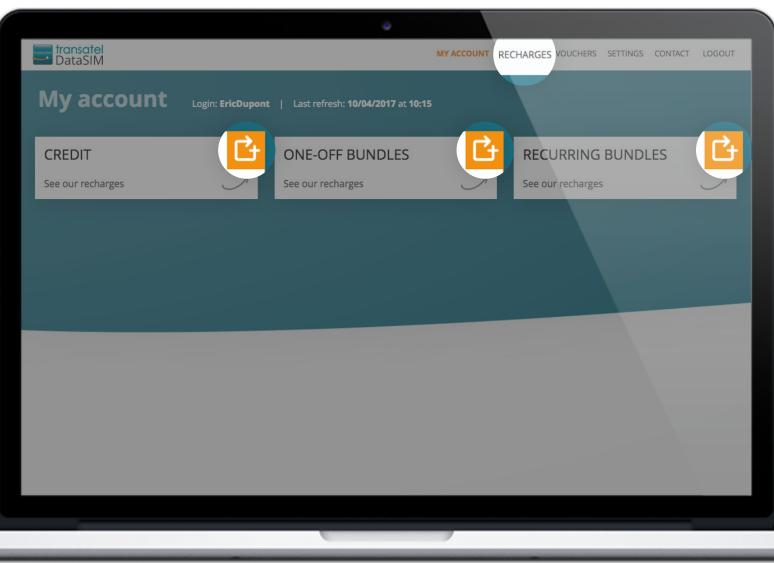




# Recharge your account



🛛 Transatel



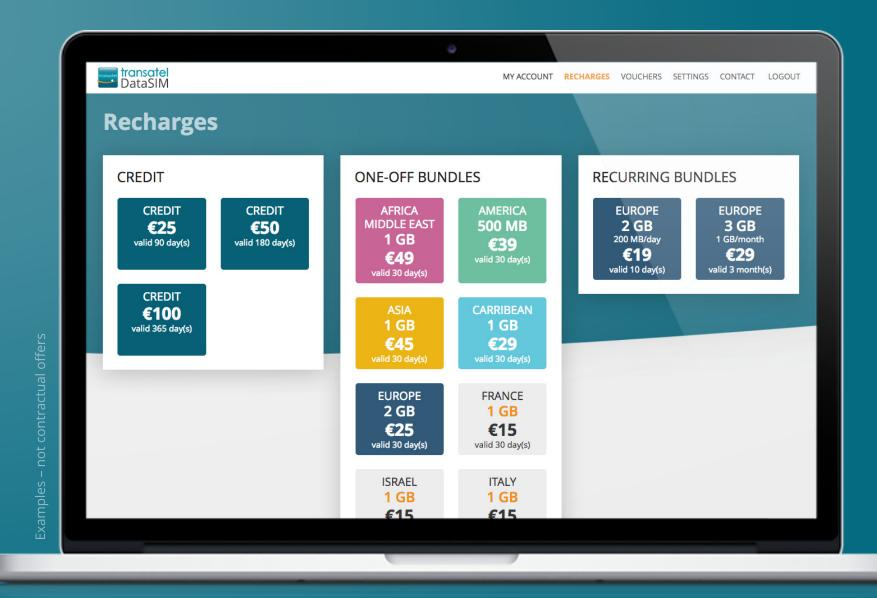
You can check your current credit balance and data bundles.

#### To recharge your account, 2 solutions:

• Click on the	RECHARGES	tab				
or						
Click on button						

### $\bigcirc$ Find all of the available offers here:





# Recharge credits



© Transatel



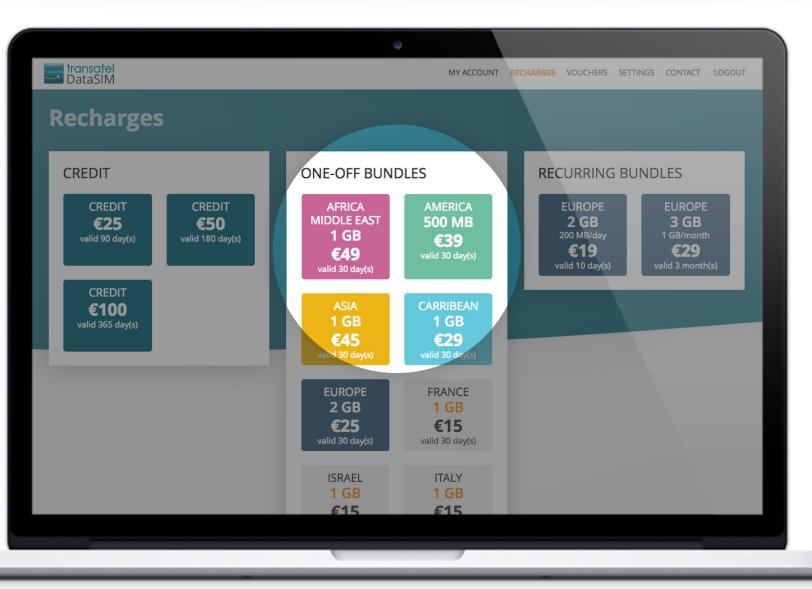
This allows you to use data in all covered countries<sup>\*</sup> in a pay as you go form *(price per MB will vary).* 

\*<u>www.transatel-datasim.com/rates</u>

## Recharge one-off bundles



© Transatel

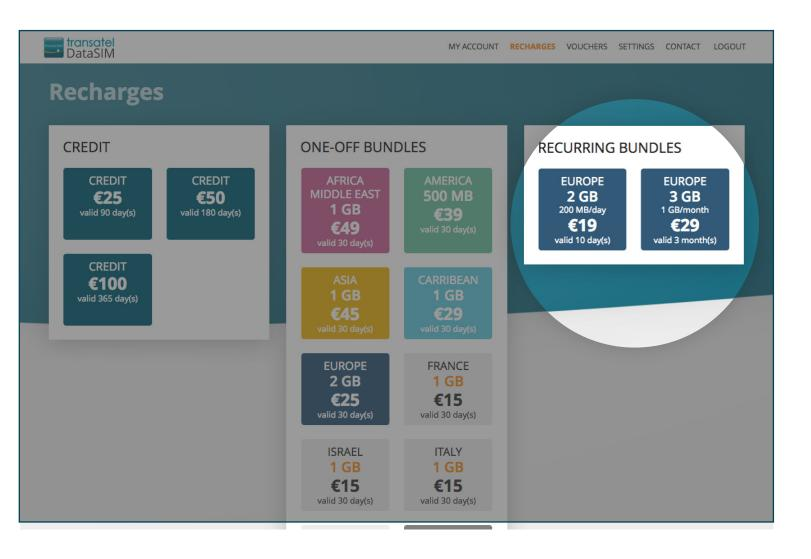


These are specific data allowances for use in specific countries only.

# Recharge recurring bundles



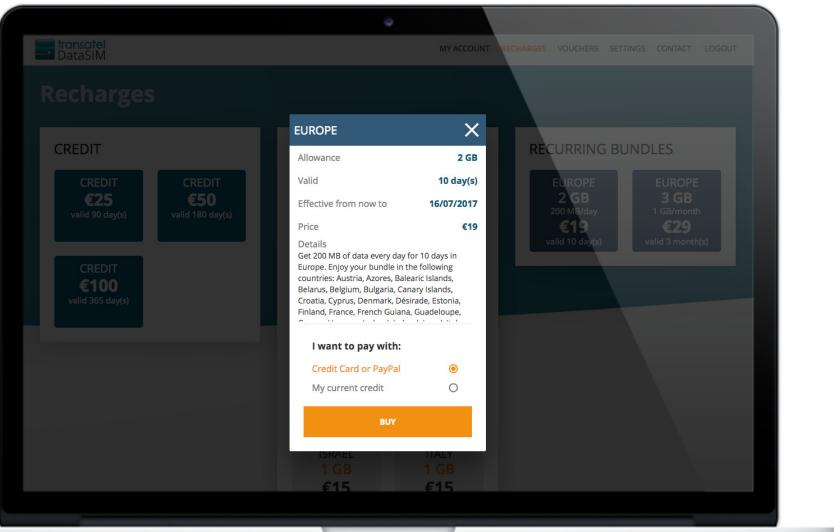
© Transatel

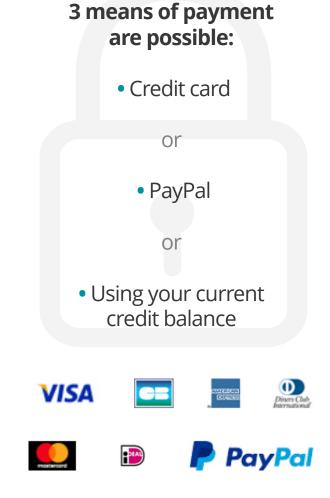


These data bundles are renewed automatically and paid monthly.

# $\bigcirc$ Easy and secure payment



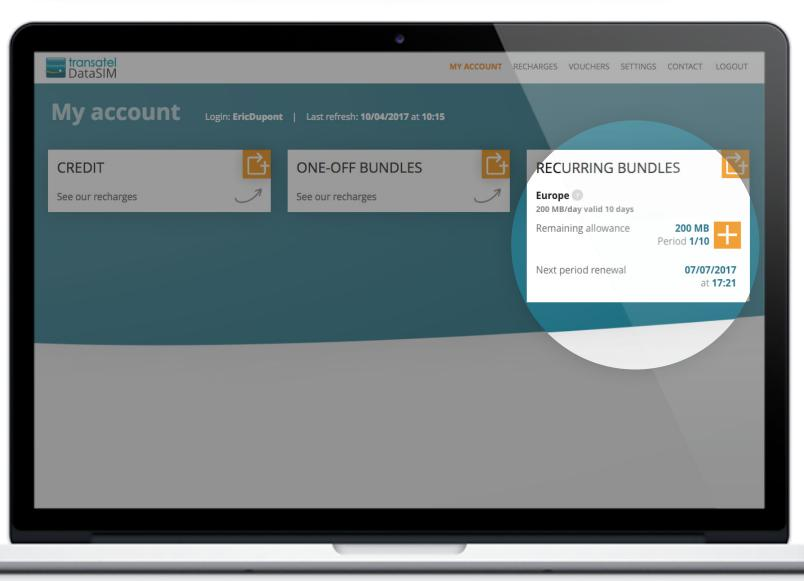




## Manage your recurring bundles



🛛 Transatel



A recurring bundle is an internet pack with a data envelope that is renewed automatically at a specific interval (e.g. every day or every month).

This example shows a purchase in the first period : Period 1/10

Recurring bundles will renew automatically 10 times.

If you are out of data, the button allows you easily select and purchase an Add-on, to help you reach your next renewal date.

# Manage your vouchers



© Transatel

DataSIM		MY ACCOUNT	RECHARGES	VOUCHERS	SETTINGS	CONTACT	LOGOUT
Vouchers							
	REDEEM A VOUCHER	0					
	Enter voucher code						
	REDEEM						

If you have a voucher, go to the corresponding tab.

Type the voucher code in the field. If the code is valid, the « redeem » button will be enabled:

#### REDEEM

Click on it and the voucher amount will be credited to your account.

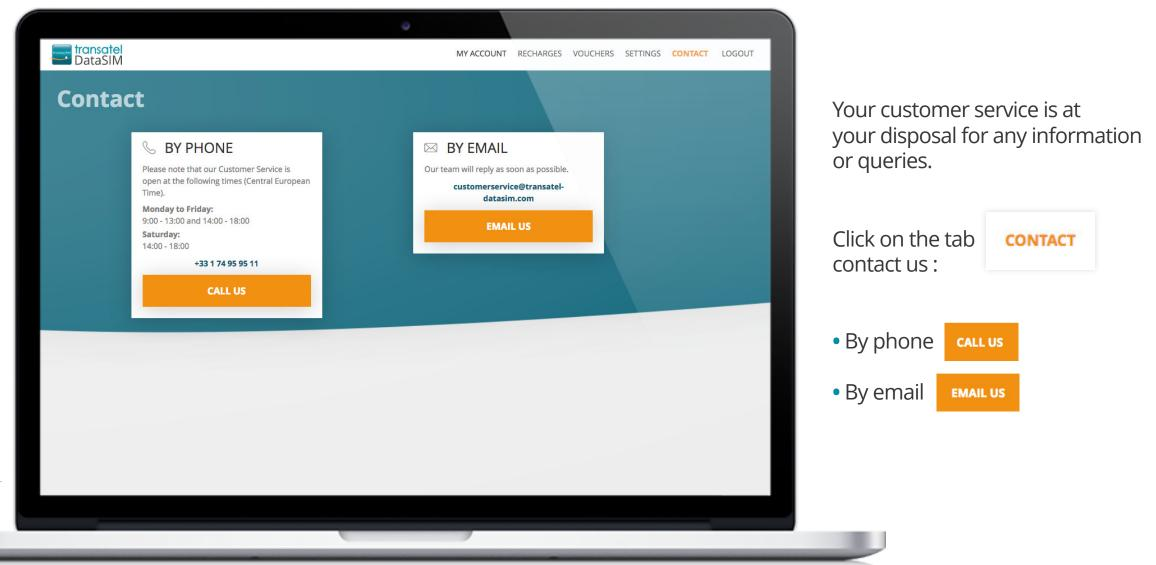




	•		
DataSIM	MY ACCOUNT	RECHARGES VOUCHERS SETTINGS CONTACT LOGOUT	
Settings			
PROFILE	PASSWORD	LANGUAGE	Click on the tab <b>SETTINGS</b>
EricDupont	÷	(A) English	you can :
eric.dupont@transatel.com	Confirm password	UPDATE	
UPDATE	UPDATE		<ul> <li>Edit your username and email</li> </ul>
			<ul> <li>Update your password</li> </ul>
			<ul> <li>Change the default language</li> </ul>











#### My DataSIM



the transatel Data SM team